

### Introductions

The ft809 series are power supply supervisory circuits used to monitor the supply change in microprocessors and digital systems. The ft809 series provide a reset to the microprocessors during system power-up, power-down and brown-out conditions.

The ft809 is designed to monitor the  $V_{\text{CC}}$  supply voltage and assert a reset signal whenever the voltage declined below the preset threshold. The reset signal remains for at least 140ms after VCC has risen above the threshold. The ft809 provides an active-low reset output.

The ft809 series are optimized to reject fast transient glitches on the VCC line. Low power supply current of  $10\mu A$  makes the ft809 more suitable for battery-powered applications.

The ft809 series are available in SOT23-3 package.

### **Features**

- ♦ Precision monitoring of 2.63V/ 2.70V/ 2.93V/ 3.08V
- Fully specified over temperatures
- ♦ 140ms min. Power-On-Reset pulse width
- ♦ 10µA low supply current
- Power supply transient immunity

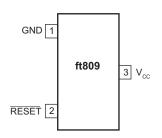
## **Applications**

- Computers
- ♦ Controllers
- ♦ Portable / Battery-supplied devices
- Automotive

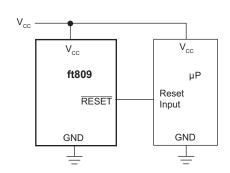
## **Ordering Information**

Reset Threshold (V)			Parts Number	Package	
Min	Тур.	Max			
2.59	2.63	2.66	ft809R	SOT23-3	
2.55	2.63	2.66	ft809RA		
2.66	2.7	2.73	ft809V		
2.89	2.93	2.96	ft809S		
2.86	2.93	2.99	ft809SA		
3.04	3.08	3.11	ft809T		
3.00	3.08	3.15	ft809TA		

## **Pinout Diagram**



## **Typical Application**



## **Absolute Maximum Ratings**

- 0.3V to +6.0V  $V_{cc}$ (derate2.17mW/°C above +70°C) 320mW **RESET** -0.3V to  $(V_{CC} + 0.3V)$ Ambient Temperature Range - 40°C to +105°C Input Current, V<sub>CC</sub> 20mA Maximum Junction Temperature 125°C Output Current, RESET 20mA Storage Temperature Range - 65°C to +160°C Rate of Rise,  $V_{\text{CC}}$ 100V/µs +300°C Lead Temperature (soldering, 10s)

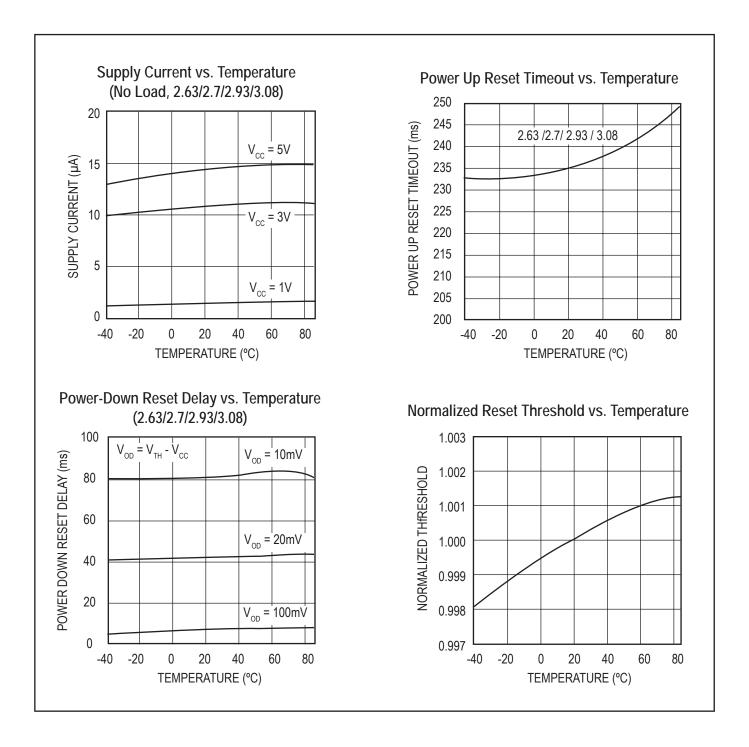
Continuous Power Dissipation

### **Electrical Characteristics**

 $V_{\text{CC}}$  = full range,  $T_{A}$  = -40°C to +105°C, unless otherwise noted. Typical values are at  $T_{A}$  = +25°C,  $V_{\text{CC}}$  = 3.3V for 2.93/3.08V versions, and  $V_{\text{CC}}$  = 3V for 2.7V/2.63V version.

Symbol	Parameter	Conditions		Min	Тур	Max	Units
	Dange	$T_A = 0$ °C to +70°C		1.0		5.5	V
	V <sub>CC</sub> Range	$T_A = -40^{\circ}C \text{ to } +105^{\circ}C$		1.2		5.5	
I <sub>cc</sub>	Supply Current	V <sub>CC</sub> < 3.6V			10	20	μA
V <sub>TH</sub>	Reset Threshold	ft809R	T <sub>A</sub> = + 25°C	2.59	2.63	2.66	V
		ft809RA	T <sub>A</sub> = + 25°C	2.55	2.63	2.66	
		ft809V	T <sub>A</sub> = + 25°C	2.66	2.7	2.73	
		ft809S	T <sub>A</sub> = + 25°C	2.89	2.93	2.96	
		ft809SA	T <sub>A</sub> = + 25°C	2.86	2.93	2.99	
		ft809T	T <sub>A</sub> = + 25°C	3.04	3.08	3.11	
		ft809TA	T <sub>A</sub> = + 25°C	3.00	3.08	3.15	
	Reset Active Timeout	$T_A = -40^{\circ}\text{C to } +85^{\circ}\text{C}$		140	240	560	ms
V <sub>OL</sub>	DECET Output Valtage Law	V <sub>CC</sub> = V <sub>TH</sub> min, I <sub>SINK</sub> = 1.2mA				0.3	V
	RESET Output Voltage Low	V <sub>CC</sub> > 1.4V, I <sub>SINK</sub> = 50μA				0.3	
V <sub>OH</sub>	RESET Output Voltage High	V <sub>CC</sub> > V <sub>TH</sub> max	0.8V <sub>CC</sub>			V	

# **Typical Performance Characteristics**

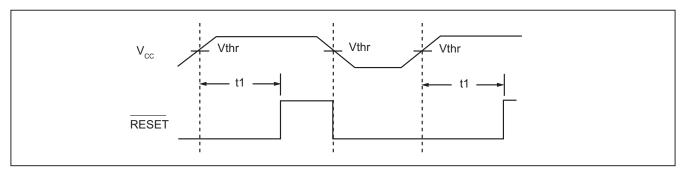


## **Application Information**

### **Detailed Operation Description**

The ft809 series microprocessor reset circuits are designed to monitor the power supplies in digial systems and provide a reset signal to the processor under the preset conditions. Initially consider that the input voltage is within the upper and lower threshold, the reset output pin of the ft809 is high. When voltages falls under the preset lower threshold, the  $\overline{\text{RESET}}$  output pin will be driven low to assert reset to the microprocessor. After the power interruption,  $V_{CC}$  will rise to its nominal level above the threshold voltage while the reset signal will keep asserting for a preset period. During the reset process, the ft809 internal oscillator circuitry is activated to count the signal asserting period. When the preset asserting period times out, the reset signal will revert back to high.

Figure 1. ft809 Reset Timing Diagram



### **V**<sub>cc</sub> Transient Rejection

The ft809 series provides accurate power supply monitoring and resets during power-up, power-down and brown-out conditions. It also provides negative-going transients and glitch at the power supply to avoid unwanted resets. The transient rejection feature is achieved by the preset maximum tolerable transient duration and the overdrive scale. Either condition failing to exceed the limits will not generate a reset. Typically, transients that go 100mV below the reset threshold and last  $5.0\mu s$  or less will not trigger a reset. Transient immunity can be further improved by adding a capacitor in close proximity to the  $V_{CC}$  pin of the ft809.

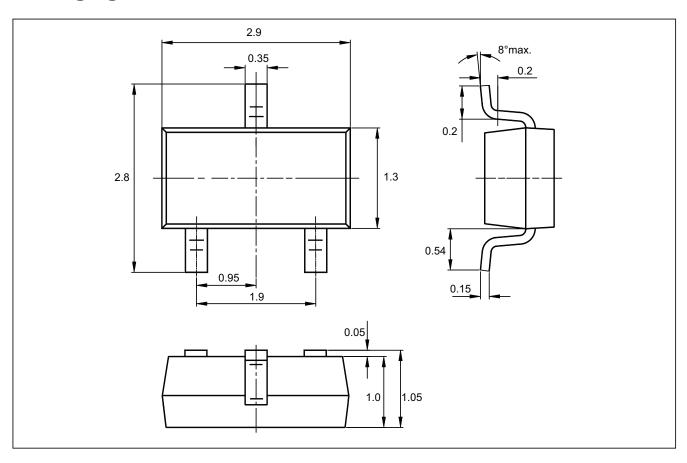
#### **Enable Reset during Power-down**

When  $V_{\text{CC}}$  falls below 1V, the ft809 RESET output no longer sinks current. This will cause the CMOS logic inputs to the microprocessor floating at an undertermined voltage. Most digital systems are shutdown well above this voltage. However, in situations where RESET must be maintained valid to  $V_{\text{CC}}$  = 0V, a pull-down resistor must be connected from RESET to ground to discharge stray capacitance and hold the output low. A 100k $\Omega$  resistor will be suitable for most applications.

#### Processors with Bi-directional I/O Pins

When the ft809 is to use with microprocessors with a bi-directional reset pin, logic conflict may take place and cause undermined logic level. To avoid such situation, a  $4.7\Omega$  resistor shall be connected in series between the ft809  $\overline{\text{RESET}}$  pin and the microprocessor reset interface. If there are other components requiring a reset signal, a buffer shall be added between the reset pin and the other system components.

# **Packaging Details**



### **Asia Pacific Contact**

N. 2/F., 2, Lane 690, Bibo Rd. Zhangjiang Hi-tech Park, Pudong Shanghai, P.R.China, 201203

Tel: +86-21-50271868
Fax: +86-21-50271869
Website: www.fangtek.com.cn
Email: info@fangtek.com