

Features

- RoHS compliant*
- Increased lead density
- Custom circuits available per factory

For information on thin film applications, download Bourns' Thin Film Application Note.

4400T - Thin Film Wide Body Gull Wing

Product Characteristics

Resistance Range10 to 150K ohms Resistance Tolerance \pm 0.1 %, \pm 0.5 %, \pm 1 %

Temperature Coefficient

.....±100 ppm/°C, ±50 ppm/°C, ±25 ppm/°C

Temperature Range

.....-55 °C to +125 °C

Insulation Resistance

.....10,000 megohms minimum TCR Tracking±5 ppm/°C Maximum Operating Voltage50 V

Environmental Characteristics

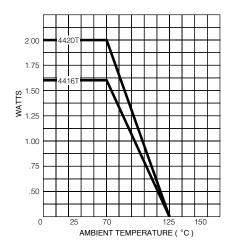
TESTS PER MIL-STD-202	ΔR MAX
Thermal Shock	0.1 %
Short Time Overload	0.1 %
Resistance to Soldering Heat	0.1 %
Moisture Resistance	0.5 %
Life	0.5 %

Physical Characteristics

Lead Frame Material
......Copper, solder coated
Body Material Flammability

......Conforms to UL94V-0
Body MaterialNovolac Epoxy

Package Power Temp. Derating Curve

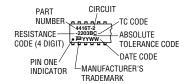


Package Power Ratings at 70 °C

4416T	1.60 watts
4420T	2.00 watts

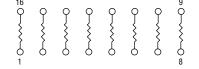
Typical Part Marking

Represents total content. Layout may vary.



Isolated Resistors (1 Circuit)

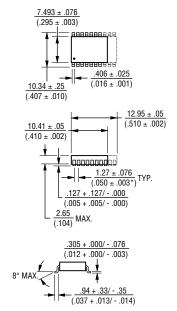
Available in 16 and 20 Pin



These models incorporate 8 or 10 thin-film resistors of equal value, each connected between a separate pin.

Power Rating per Resistor......0.15 watt Resistance Range......10 to 150K ohms

Product Dimensions

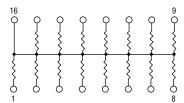


Governing dimensions are in metric. Dimensions in parentheses are inches and are approximate.

*Terminal centerline to centerline measurements made at point of emergence of the lead from the body.

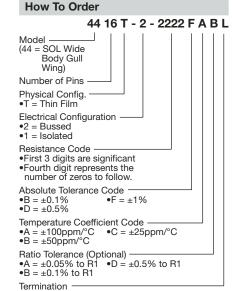
Bussed Resistors (2 Circuit)

Available in 16 and 20 Pin



These models incorporate 15 or 19 thin-film resistors of equal value, each connected by a common pin.

Power Rating per Resistor......0.10 watt Resistance Range.......10 to 75K ohms



L = Tin-plated (RoHS compliant)

Consult factory for other available options.